Thermal Power System Stabilizer Design Using H∞ Robust Technique Based On JAYA Algorithm Optimal Power System

Dr. R. Sakthivel

Assistant Professor, Dept. of Electrical Engineering, Annamalai University, Chidambaram, Tamil Nadu, India EMAIL ID: r_sakthi_vel@yahoo.co.in

Abstract:

In this, we propose a method which deals with thermal power system stability under deregulated environment. In this work, a robust thermal power system stabilizer is designed and implemented. To settle the recurrence and tie-line power motions successfully, an advancement procedure Enhanced Artificial Bee Colony Algorithm is investigated. The powerful warm 6power framework stabilizer (RPSS) is planned to utilize upgraded JAYA for planning the regulators for dynamical frameworks in electrical designing. Correlations are additionally made between the Conventional force framework stabilizer (CPSS) and PSS with $H\infty$ improvement. Exploratory outcomes show that contrast with different methods improved jaya algorithm to produce an efficient result and to generate the desired response.

Keywords: RPSS, CPSS, H∞, JAYA, etc.

I. INTRODUCTION

Power System Stabilizers (PSS) are the most notable and proficient gadgets to moist the force framework motions delivered by interferences. The transient steadiness of a framework can be improved by giving appropriately tuned power framework stabilizers on chose generators to give damping to basic oscillatory modes. 18Suitably tuned Power System Stabilizers (PSS), will start a segment of electrical force in stage with generator rotor speed deviations bringing about damping of low recurrence power motions in which the generators are taking an interest. The contribution to stabilizer sign might be one of the locally open signals, for example, changes in rotor speed, rotor recurrence, quickening power, electrical force yield of generator or some other reasonable sign. This balancing out sign is compensated for stage and addition to bring about reasonable segment of electrical force that outcomes in damping of rotor motions and subsequently increment power transmission and age abilities. Continually expanding unpredictability of electric force frameworks has upgraded interests in advancing predominant approach for Power System Stabilizers (PSS). Transient and dynamic steadiness contemplations are among the fundamental questions in the solid and viable activity of intensity frameworks. Low Frequency Oscillation (LFO) modes have been seen when power frameworks are interrelated by feeble tie lines. 10The LFO mode, with frail damping, is additionally called the electromechanical swaying mode, and it by and large occurs in the recurrence scope of 0.1 to 2 Hz. PSSs are the most proficient gadgets for moist out these motions. Thermal energy alludes to the inner energy present in a framework by highlight of its temperature. The normal translational active energy controlled by free particles in an arrangement of free particles in thermodynamic harmony may likewise be referenced to as the warm energy per molecule. Warmth is the warm energy shipped over a limit of one district of issue to another. As a cycle variable, heat is a quality of a cycle, not a property of the framework; it isn't limited to the limit of the framework. Then again, warm energy is a property of a framework, and happens on the two sides of a limit. Traditionally, warm energy is the measurable mean of the tiny motions of the motor energy of the frameworks' particles, and it is the source and the result of the exchange of warmth over a framework limit.

Warm energy is the bit of the thermodynamic or center energy of a framework that is liable for the temperature of the framework. The warm energy of a framework measures with its size and is accordingly a broad property. It's anything but a state capacity of the framework except if the framework has been constructed so that all progressions in interior energy are because of changes in warm energy, because of warmth move. In any case warm energy is reliant on the way or technique by which the framework accomplished its temperature. Thermal energy can be changed over into and out of different kinds of energy, and isn't commonly a moderated amount. In this we propose a warm based 4power framework stabilizer in liberated climate. The proposed improved JAYA streamlining method is contrasted and traditional PSS and PSS with $\mbox{H}\infty$ advancement strategy. Audit Surveyed on programmed age control in power frameworks are talked about. A few setups of intensity frameworks, for example, single territory hydro framework, single zone warm framework and Multi zone interconnected are tended to. The different control methods utilized in a few designs additionally considered [3]. In the proposed plot, control approach set up utilizing customary Proposed a 13Automatic Generation Control (AGC) of interconnected two zone Hydro-Thermal System utilizing traditional indispensable and fluffy rationale regulators. Impacts of various numbers of three-sided enrollment capacities and contributions for fluffy rationale regulator on unique reactions have been found. 1% step load bother has been viewed as happening either in singular zone or happening all the while in all the regions [4]. A new hearty burden recurrence regulator for two zone interconnected force framework is offered to extinguish the deviations in recurrence and tie line power because of various burden unsettling influences. The dynamic model of the interconnected force framework is set up without the necessary control. The zone control mistake is likewise not included. The recurrence and subsidiaries are zero under ordinary activity and after the unsettling influence impacts are lapsed. At that point the issue is revamped as the issue of state move from the underlying consistent state to conclusive consistent state without motions in less time [5]. Particle multitude advancement based ideal corresponding in addition to basic regulator is expected for load recurrence control of a two region warm force framework. The plan is resolved an advancement issue and a decreasing the 8error capacity is inferred for expanding the exhibition of combination to the arrangement. To improve the boundaries of the PI regulator, fluffy rationale strategy and the molecule swarm enhancement calculation are used [6]. Load Frequency Control (LFC) of segregated single zone and two-territory reheat between associated warm force frame work has been completed by the traditional regulators and executed on the framework at 1% step load annoyance in ostensible stacking conditions. Responses of deviation in frequencies, deviation in tie-line power and picking the ideal regulator gain esteems to have well unique reactions of the framework have been plotted, keeping in see the qualities, for example, rise time, settling time, motions and pinnacle overshoot[7]. The various control techniques used in several configurations also studied. Jagatheesan Anand explained in detail about the Performance of three areas reheat thermal power system is enhanced by using SMES energy storage unit and response is related with and without considering energy storage unit in all areas. Damping oscillations, peak overshoot, settling time are improved, when associated with the response of system without considering SMES unit. Conventional PI controller gain values are enhanced using Integral Time Absolute Error (ITAE) performance index criterion [8]. Amitesh Kumar proposed a system on Particle swarm optimization based optimal proportional-plus-integral controller is intended for load frequency control of a two area thermal power system. The design is determined an optimization problem and a diminishing the error function is derived for increasing the performance of convergence to the solution. To enhance the parameters of the PI controller, fuzzy logic technique and the particle swarm optimization algorithm are used [9]. Kollal Bas explained Load Frequency Control (LFC) of isolated single area and two-area re-heat inter-connected thermal power system has been carried out by the classical controllers and implemented on the system at 1% step load perturbation in nominal loading conditions. Responses of deviation in frequencies, deviation in tie-line power and choosing the optimum controller gain values to have well dynamic responses of the system have been plotted, keeping in view the characteristics such as rise time, settling time, oscillations & peak overshoot [10].

II.PID CONTROLLER

A PID controller relies only on the measured process variable, not on knowledge of the underlying process, making it a typically useful controller. By tuning the three parameters in the PID controller algorithm, the controller can offer control action designed for specific process requirements. The response of the controller can be defined in terms of the responsiveness of the controller to an error, the degree to which the controller overshoots the set point, and the degree of system oscillation. Note that the use of the PID algorithm for control does not assure optimal control of the system or system stability. Some applications may need using only one or two terms to provide the appropriate system control. This is attained by setting the other parameters to zero. A PID controller will be called a PI, PD, P or I controller in the absence of the respective control actions. PI controllers are fairly common, since derivative action is delicate to measurement noise, whereas the absence of an integral term may prevent the system from reaching its target value due to the control action.

III. $H\infty$ ROBUST DESIGN TECHNIQUE BASED ON ENHANCE JAYA OPTIMAL POWER SYSTEM STABILIZER

 $H\infty$ strategies are utilized to combine regulators accomplishing adjustment with ensured execution. To use $H\infty$ techniques, a control creator communicates the issue as a numerical streamlining issue and afterward finds the regulator that resolves this optimization. $H\infty$ techniques have the benefit over classical control techniques in that they are eagerly applicable to multivariate system problems with cross-coupling between channels. But non-linear constraints such as saturation are generally not well-handled. In this paper, the recently developed, simple and efficient JAYA algorithm is taken for optimal rescheduling of real power for congestion management in a pool based power market. The algorithm used is easy for implementation, with less number of parameters and efficient in obtaining the global best results.

IV.JAYA ALGORITHM

JAYA Algorithm is an as of late created people manufactured consolidation technique for settling various kinds of improvement issues, including the obliged and unconstrained issues created by Rao in 2016. The vital goal of the JAYA calculation is that once the arrangement is accomplished for a specific issue, the ideal outcome must be reached, in this manner all the while keeping away from the most noticeably terrible outcome. JAYA is a Sanskrit word meaning triumph. The JAYA Algorithm constantly tries triumph by accomplishing achievements for finding an ideal arrangement and endeavors to ignore discontent by moving far from the most exceedingly terrible arrangement. The JAYA Algorithm endeavor's effectively find the certifiable outcome and arrangement, so it is named the JAYA Algorithm. This enhancement method is selfabsorbed in an application point of view. Moreover, it contains no calculation explicit boundaries and gathers to ideal explanation insensibly less number of capacity assessments. The fundamental preferred position

V. RESULTS AND DISCUSSION

A legitimate code has been produced in MATLAB programming to locate the ideal estimation of the OCR in a solitary and multi-circle Distribution network utilizing JAYA. The productivity and execution of JAYA were tried for the diverse single-and Multi-circle frameworks, and it was discovered that JAYA gave the most palatable and shockingly better outcomes for all situation considers. Three contextual analyses were utilized, and the framework subtleties of all the contextual investigations can be found in references [23, 29, 47, and 48]. For each situation study, the accompanying JAYA factors were utilized.

- Populace size = 50.
- A most extreme number of iteration = 200.

The broad explanation of the issue plan and the utilization of JAYA to find the ideal goal are exhibited for all contextual analyses. Execution of JAYA calculation 23in clog the executives issue is tried in the changed IEEE-30 transport and the adjusted IEEE-57 transport frameworks. The altered IEEE-30 transport 34system comprises of 41 transmission lines, 24 burden transports, 6 Generator transports with a base heap of 283.4 MW dynamic forces and 126.2 MVAR responsive forces. 23In the changed IEEE-57 transport framework there are 50 burden transports, 80 transmission lines, and 7 generator transports with an all out heap of 1250.8 MW genuine force and 336.4 MVAR receptive force. Line information and transport information for both the experiment frameworks are taken from the [27]. Here, four cases have been taken as 8shown in the table. The diverse working conditions considered for clog the executives are as in table Evaluated conditions in the experiment.

5.1 Modeling of Thermal Power System

The power system taken in this study is modeled as a single synchronous generator connected through a parallel transmission line to a very large network approximated by an infinite bus (SMIB) based on thermal units. The state variables measured here be speed deviation and power system acceleration. Let Pm and Pc signifies mechanical and electrical power respectively. The developed Simulink model of the thermal power system is shown in the following figure

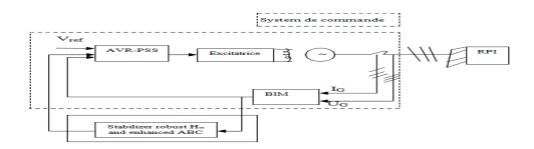


Fig. 2: Block diagram of the proposed SMIB power system

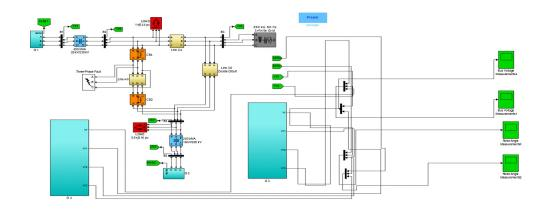
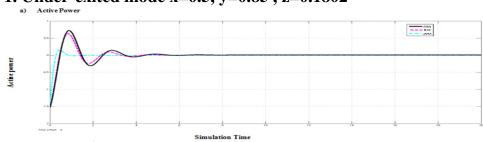


Fig. 3: Simulink model of with (RPSS) and (CPSS) control for the PSS

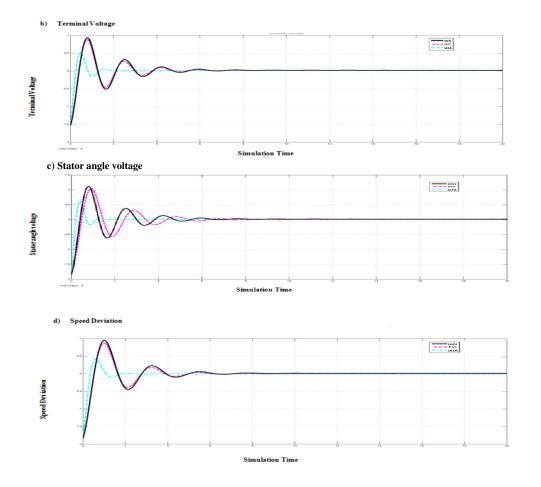
A speed limiter is a governor utilized to bind the top speed of a vehicle. For some classes of vehicle and in some jurisdictions they are a statutory requirement, for some other vehicles the manufacturer offers a non-statutory system which may be fixed or programmable by the driver. A steam boiler component in which heat is applied to intermediate pressure steam, which has given up some of its energy in extension through the high pressure turbine. A turbine is a rotatory mechanical device that extracts energy from a fluid flow and translates it into useful work. A turbine is a machine with at least one moving part termed as rotor assembly, which is a shaft or drum with attachment of blades. Moving fluid performances on the blades imparts rotational energy to the rotor.

5.2 Simulation Results

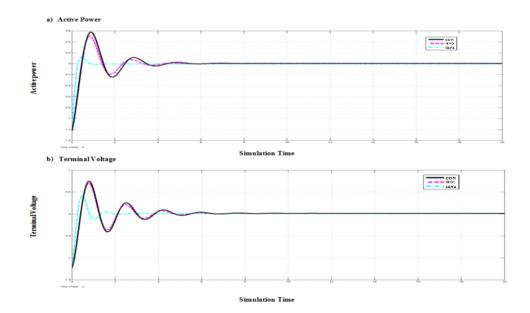
An optimization method is examined here for PID gains setting. Response of active power, terminal voltage, stator angle voltage, speed deviation was observed. Comparison of the robust optimization technique enhanced JAYA with the conventional PSS and PSS with $H\infty$ technique show that optimization technique can attain excellent robustness, while the design process used in much simpler. In this thermal PSS design, the robustness of PSS should be evaluated in different loading conditions and different operating conditions. The change of operating conditions corresponds to the changes of transmission line parameters and the active and reactive powers. Simulation results demonstrate the good damping performance of the robust designed thermal PSS with JAYA algorithm. Results show that JAYA, an optimization method is more effective to damp out oscillations.



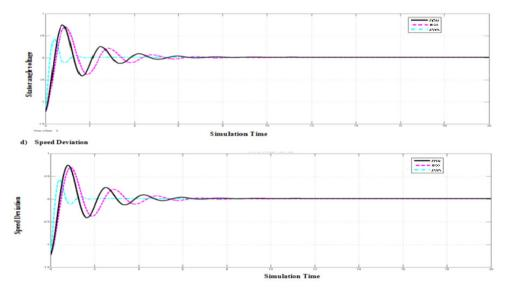
1. Under-exited mode x=0.5, y=0.85, z=0.1802



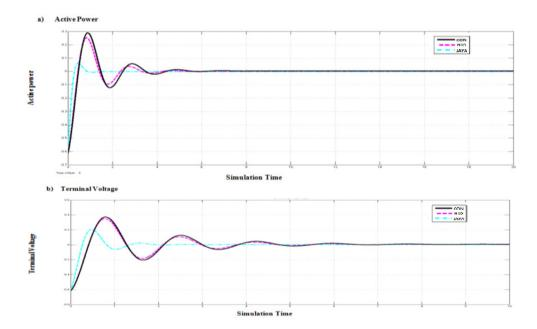
2. Nominal mode x=0.3, y=0.85, z=0.1102

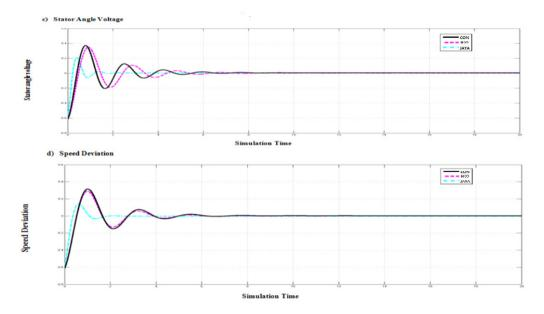


c) Stator Angle Voltage:



III. Over-excited mode x=0.2 ,y=0.85, z=0.6760







Damping coefficients ' α ' and static error ' ξ ' of RPSS and CPSS in different operating conditions of the power system

Reactiv e Power	αPSS	ξPSS	αPSS H∞	ξPSS H∞	αTHPSS JAYA	ξTH PSS JAYA
-0.2033	0.654	0.0019	0.6846	0	0.7322	0
-0.2449	0.6564	0.0012	0.6853	0	0.7441	0
-0.1238	0.665	0.0012	0.6960	0	0.7510	0
-0.3402	0.661	0.00089	0.7038	0	0.7624	0
-0.6840	0.654	0.0001	0.6877	0	0.7743	0

Table.2

Settling time ' T_S ' and peak time ' T_P ' of RPSS and CPSS in different operating conditions of the power system

Reactive	TS	TP	TS	TP	TSTHPSS	TPTHPSS
Power	PSS	PSS	PSSH∞	PSSH∞	JAYA	JAYA
-0.2033	0.93	0.51	0.6	0.464	0.298	0.28
-0.2449	0.92	0.51	0.594	0.461	0.291	0.261
-0.1238	0.65	0.5	0.59	0.46	0.269	0.25
-0.3402	0.81	0.46	0.549	0.435	0.258	0.233
-0.6840	0.84	0.47	0.56	0.44	0.251	0.219

CONCLUSION

In this work, an optimization method examined for gain setting of PID controller for automatic generation control of interconnected thermal power systems in a deregulated environment. Results of simulation show that enhanced JAYA optimized controller provides a better performance. The method presented in this work illustrate that the efficiency, performance, reliability and robustness of the thermal power system have increased. The above procedure is well suitable of two area thermal power system in deregulated environment.

REFERENCES

- 1. Horch, A., Naceri, A.; "Power system stabilizer design using H∞ robust technique to enhance robustness' of power system", Renewable and Sustainable Energy Conference (IRSEC), 2014 International
- 2. Bhateshvar, Y.K., Mathur, H.D., "Frequency Stabilization for Thermal-Hydro Power System with Fuzzy Logic Controlled SMES Unit in Deregulated Environment", 2014 Fourth International Conference on Advanced Computing & Communication Technologies (ACCT),
- 3. S. M. Kamali, Dr. Wahida Banu. R. S. D, "A Detailed Analysis Of Automatic Generation Control In Power Systems ",International Journal of Emerging Trends in Engineering and Development Issue 3, Vol.6 (November 2013)
- 4. Kallol Das, Priyanath Das, Sharmistha Sharma, "Load Frequency Control Using Classical Controller in An Isolated Single Area and Two Area Reheat Thermal Power System", International Journal of Emerging Technology and Advanced Engineering, Volume 2, Issue 3, March 2012
- 5. Abdessamad Horch, Abdellatif Naceri, Ahmed Ayad, 2014. Power system stabilizer design using H∞ robust technique to enhance robustnesse of power system" IEEE.
- 6. Abdul-Ghaffar, H., E.A. Ebrahim, M. Azzam, 2013.," Design of PID controller for power system stabilization using hybrid particle swarm-bacteria foraging optimization", WSEAS Trans Power Syst, 8: 12-23.
- Akshay Kumar, P.C. Panda, S.C. Swain, 2015. "Coordinated Design of PSS and Sliding Mode Based TCSC Controller for Enhancing Dynamic Stability of Power System", Australian Journal of Basic and Applied Sciences, 9(16): 289-293.
- 8. Duman, S., A. Ozturk, 2010. "Robust design of PID controller for power system stabilization by using real coded genetic algorithm",. Int Rev Electr Eng., 5: 925-31...
- 9. Jagatheesan, K., B. Anand, Abhilash Das, . "Improved Dynamic Performances Of Multi-Area Reheat Thermal Agc Power Systems With Energy Storage Unit"@, IJRET: International Journal of Research in Engineering and Technology, 03: 07.
- 10. Kollal Das, Priyanath Das, Sharmistha Sharma, 2012. "Load Frequency Control Using Classical Controller in An Isolated Single Area and Two Area Reheat Thermal Power System", International Journal of Emerging Technology and Advanced Engineering, 2: 3.

- 11. Kamali, S.M., Dr. R.S.D. WahidaBanu., 2013. "A Detailed Analysis of PP Generation Control In Power Systems", International Journal of Emerging Trends in Engineering and Development, 3: 6.
- 12. Kanthalakshmi Srinivasan, Latha Ramasamy, Kanagaraj Jeganathan, 2014. "Design of Power System Stabilizer using Fuzzy based Sliding Mode Control Technique", Australian Journal of Basic and Applied Sciences, 8(18): 90-99.
- 13. Kundur, P., D.C. Lee, H.M. Zein El-Din, 1981. ,"Power System Stabilizers for Thermal Units: Analytical Techniques and On-Site Validation", IEEE Trans, PAS-100, 1: 184-198.
- 14. Lod Tapin, Dr. Ram Krishna Mehta, 2014. ,"Overview and Literature Survey of Power System Stabilizer In Power Systems",, International Journal of Engineering Research and Development, 10: 6.
- 15. Neharika Gupta, Shiv Narayan, 2015, "Design of power system stabilizer using robust controltechniques" IEEE.
- Ramanand Kashyap, Prof. S.S. Sankeswari, Prof. B.A. Patil, 2013," Load Frequency Control Using Fuzzy PI Controller Generation of Interconnected Hydro Power System", International Journal of Emerging Technology and Advanced Engineering, 3: 9.
- 17. Rajeev Gupta, Bandyopadhyay, B., A.M. Kulkarni, 2003. "Design of power system stabilizer for single machine system using robust fast output sampling feedback technique"65: 3.
- 18. R. V. Rao and K. C. More, "Design optimization and analysisof selected thermal devices using self-adaptive Jaya algorithm," Energy Conversion and Management, vol. 140, pp. 24–35, 2017.
- 19. W. Warid, H. Hizam, N. Mariun, and N. Abdul-Wahab, "Optimal power flow using the jaya algorithm," Energies, vol. 9, no. 9, p. 678, 2016.
- 20. R. V. Rao and A. Saroj, "Multi-objective design optimization of heat exchangers using elitist-jaya algorithm," Energy Systems, vol. 9, no. 2, pp. 305–341, 2018.
- 21. R. V. Rao and A. Saroj, "Economic optimization of shell-and tube heat exchanger using jaya algorithm with maintenanceconsideration," Applied _ermal Engineering, vol. 116,pp. 473–487, 2017.
- 22. R. Venkata Rao and A. Saroj, "A self-adaptive multi-population based jaya algorithm for engineering optimization," Swarm and Evolutionary Computation, vol. 37, pp. 1–26, 2017.